

REVOLUTIONARY SEAT DESIGN RESULTS IN **50**% LONGER LIFE

KROMBACH® TUFSEAT™ Performance Series Ball Valves

TUFSEAT by KROMBACH - THE SUPERIOR MSBV









Heritage of Innovation & Quality

Crane Co. is a diversied manufacturer of highly engineered industrial products, founded in 1855. Crane has approximately 11,000 employees in the Americas, Europe, Asia and Australia, and is traded on the New York Stock Exchange (NYSE:CR).

Global Presence, Local Support.

With offices, manufacturing plants, distribution networks, and sales & service centers that span the globe, Crane CP&E is a worldwide leader in fuid handling products and solutions.



REGIONAL DISTRIBUTION CENTERS

33 MANUFACTURING SITES

About KROMBACH®

The company started its production activities in 1948 in Hilchenbach with 8 employees and initially focused on machined parts for the textile industry. After relocating to its present site in Kreuztal, the focus shifted to the design and production of offset valves and ball valves. The company soon became one of the leading suppliers of high-quality valves for the chemical and petrochemical markets as well as the energy sector, but also for the oil and gas industry. The product portfolio now comprises soft and metal seated ball valves, gate valves, strainers, sight glasses and shut-off valves.



Traceability

A stainless steel tag is attached to all manufactured and modified valves. It includes standard ASME or DIN information.

Fully Tested

All of our valves are tested in accordance with Crane CP&E's strict manufacturing procedures and industry regulations.

Field Repair Services

Crane CP&E technicians are available for field repair and emergency service at your site.

Consistent Quality

Crane CP&E's high quality standards are supported by our extensive practical experience, state-of-the-art manufacturing, and quality assurance certified by international inspections authorities. Please visit our website for details.





About KROMBACH



The NEW! Performance Series KROMBACH® TUFSEAT™ Ball Valve combines critical safety and performance features required for demanding service applications in chemical and refining markets.

50% ♦





Consistent seat leak performance and torque throughout the life of the valve for HIGH CYCLE AND SLURRY APPLICATIONS.



LOW VALVE OPERATING TORQUE

Reduced initial investment cost of automation through HIGH EFFICIENCY PACKING and LIVE LOADED SEATS.



OUTPERFORMS SEAT LEAK STANDARDS

Bi-directional, Class V or VI seat leakage (API-598/FCI 70.2) at elevated pressure and temperature through PRECISION LAPPING.

The KROMBACH® TUFSEAT™ Performance Series Ball Valve's ball and seat are fully machine lapped [not hand-lapped]. The lapping process uses very precise tolerances to ensure optimal contact between ball and seat resulting in the required leakage class without excessive operating torque at the stem. Its trunnion-mounted ball design offers a square polygon stem-to-ball connection which reduces stress for a more efficient torque transmission.

An additional standard feature is its self-cleaning system which removes excess particles, minimizes leakage, and extends product life. All valves in this line are fitted with fire-safe body gaskets in compliance with API 607.







Product Overview

Materials of Construction

- Standard: A216 Gr. WCB, A351 Gr. CF8M;
 1.0619, 1.4408
- Options upon request: Duplex, Superduplex, LCC/LCB, WC6, CF3M, Monel®, Inconel®, Hastelloy®, Alloy 20; 1.4469, 1.7357, 1.4409, 2.4460

Size Range

1/2" up to 12" / DN15 up to DN300

Pressure Ratings

 ASME Class 150, Class 300 / PN 10, 16, 25 and 40

Temperature Range

 -40°F up to 800°F; -40°C up to 425°C, depending on valve type and material selection

Body Configurations

- Flanged End, Long Pattern,
- Floating Ball Design (1/2"-6" / DN15-DN150)
- Trunnion Design (8"-12" / DN200-DN300)

Standard Features and Compliance

- ISO 15848, Class BH, level CO2 is our standard offering
- API 608 and ASME B16.34; EN 1983 valve design standard
- Leakage as per FCI 70-2 Class VI or Class V (tested to API-598)
- API 607, 7th edition; EN-ISO 10497 Fire Tested
- EPA Method 21 (Fugitive Emissions Compliance)
- TA-Luft compliance acc. to VDI 2440
- API 641
- Quality certification as per ISO 9001
- CE-marking according to DGRL 2014/68/EU
- ISO 5211 actuator mounting
- SIL 2 and 3 pending
- CRN (Canada) pending
- TSG (China) pending
- EAC (Russia) pending

Special Options

- Bearing protector
- High temperature stem seal to meet ISO 15848, Class BH, level CO3 at 752°F/400°C
- API 6D test is available upon request

Design				Pressure Class					Sizes											
		Body	Max. Temperature	ASME Class	15	50	30	00	ASME NPS	1/2"	3/4"	1"	1½"	2"	3"	4"	6"	8"	10"	12"
				DIN PN	10	16	25	40	DIN DN	15	20	25	40	50	80	100	150	200	250	300
Standard	Floating Ball		500° F 260° C							•	•	•	•	•	•	•	•	-	1	1
Design	Trunnion	Cast					•			-	-	-	-	-	-	-	-	•	•	•
High Temperature	Floating Ball	Body	800° F 425° C							•	•	•	•	•	•	•	•	-	1	-
Trim Design	Trunnion									-	-	-	-	-	-	-	-	•	•	•

Crane ChemPharma & Energy WWW.cranecpe.com





Applications

KROMBACH® TUFSEAT™ Ball Valves offer reliable near zero-leakage performance in critical process applications, steam isolation, and temperature extremes.

Function					
ON / OFF	•				
Throttling	•				
Modulation System	•				

Media Types						
Clean Liquids & Gases	•					
Dirty Liquids & Gasses	•					
Corrosive Liquids & Gases	•					
Hazardous Liquids	•					
Viscous Liquids	•					
Abrasive Sluries	•					
Extreme Temperatures	•					
Vacuum Service	•					

Well Suited	Limited Application

DN (mm)	NPS (inch)	Class 150 PN 10/16	Class 300 PN 25/40	Floating Ball Design	Trunnion Ball Design
15	1/2"	•	•	•	-
20	3/4"	•	•	•	-
25	1"	•	•	•	-
40	1-1/2"	•	•	•	-
50	2"	•	•	•	-
80	3"	•	•	•	-
100	4"	•	•	•	-
150	6"	•	•	•	-
200	8"	•	•	-	•
250	10"	•	•	-	•
300	12"	•	•	-	•

Available

Chemical Processing

- Applications in MDI, PMDI, EDC/VCM
- Polysilicon
- Slurry Services

Petrochemical Applications

- Polyethylene
- Polypropylene
- Ethylene
- Ethylene Oxide (EO)
- Polycarbonate

Refining

- Hydrocracking
- Reforming and Catalytic Applications (FCCU/ CCR)
- Hydrogenation
- Delayed Coking

Mining

Pulp and Paper

Other

Mole Sieve (Gas Processing and dehydration)

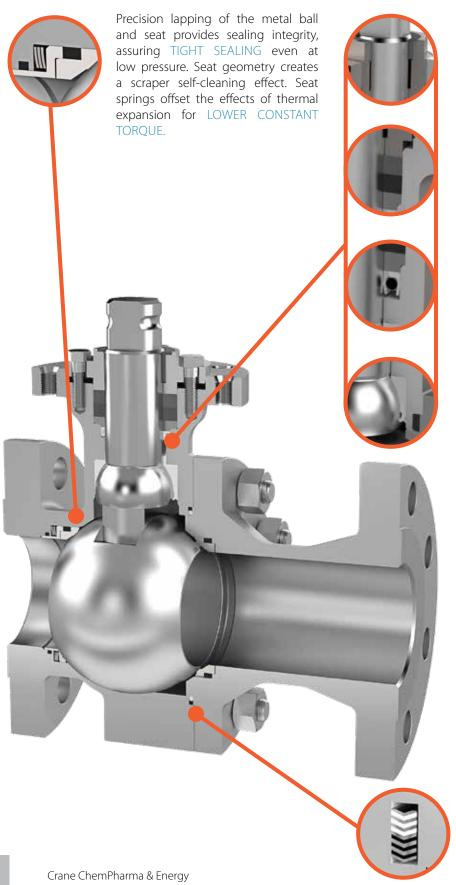
5

- Food and Fragrances
- Liquid Gases and Steam





Features and Benefits Floating Ball Design



In compliance with API 608, smaller valve sizes are fitted with a threaded gland to optimize space for proper ISO 5211 MOUNTING.

Fully adjustable graphite packing arrangement provides Fire Safe protection without excessive friction for LOWER TORQUE OPERATION.

A secondary independent Spring-Energized lip seal compensates for any wear, manufacturing tolerance or eccentricity and provides live loading of the stem seal to EXTEND THE LIFE of the packing system.

The patented pressure assisted SX stem seal provides the highest protection against fugitive emissions while supplying side-load protection further enhancing the longer life of the packing.

To avoid the effects of pressure and temperature fluctuation, spiral wound dual material body gaskets are standard in the KROMBACH® TUFSEAT™ Performance Series with an inert PTFE inner seal, a fire proof external graphite seal and a full graphite option for high temperature applications and LONGER LIFE without static leaks.





7

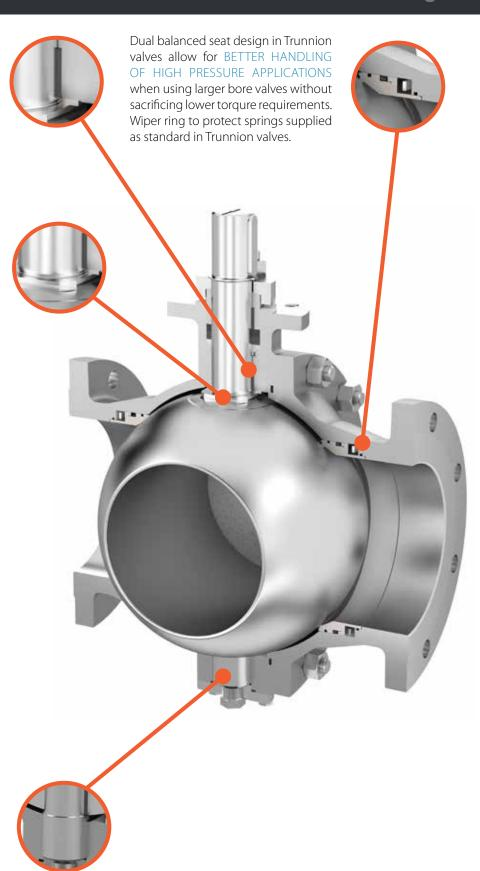
Features and Benefits Trunnion Design

In addition to the features used on the Floating Ball Design, the bearing supplies side-load protection further enhancing the LONGER LIFE OF THE PACKING.

Square polygon-to-ball connection according to DIN 32712 for BETTER TORQUE RESISTANCE and better distribution of pressure when

compared to a similar diameter stem

using alternative designs.



Bottom shaft supported by bearings protected from the media to ensure adequate alignment and MAINTAIN LOWER TORQUE REQUIREMENTS.





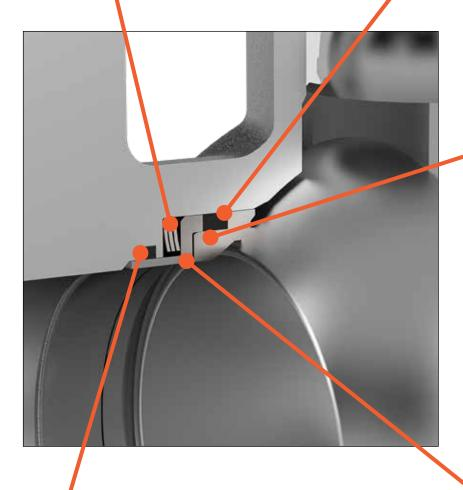
Design Features Metal Seat

METALLIC WAVE SPRING FOR THERMAL CYCLING

Maintains the seating force required to ensure a tight inline seal between the seat and ball during temperature swings

GRAPHITE SEAL AGAINST SOLIDS

KROMBACH® takes advantage of the dual function of graphite rings as seals and primary springs for small variations in operating conditions



FULL METAL-TO METAL CONTACT WITH OPTIONAL HARDFACE COATINGS MATERIALS

All seats feature a scraper design as standard Hard Chrome, Hard Nickel Alloy, Chrome Carbide, Tungsten Carbide, and Cobalt

OPTIONAL WIPER GRAPHITE SEAL

8

Offers enhanced protection of springs and seals behind seats to eliminate effects of solids damaging critical components

"S" RING TO PROTECT BACK OF SEAT

Maintains consistent compression force of the main seat seal; ensures that the seal does not become over compressed

Crane ChemPharma & Energy WWW.CraneCpe.Com





Design Features Metal Seat Types

Floating Ball Design 1/2"-6" / DN15-DN150





Standard Scraper Design

Ball Seat: Stainless Steel and hard facing

Seat Seal: Graphite
Temp. Range: -40 to 500°F

- 40 to 260°C

Application: Bi-direction design, ideally suited for

abrasive services and viscous fluids

Floating Ball Design 1/2"-6" / DN15-DN150





High Temperature Scraper Design

Ball Seat: Stainless Steel and hard facing

Seat Seal: Graphite **Temp. Range:** -40 to 800°F -40 to 425°C


Application: Bi-direction design, ideally suited for

abrasive services handling slurries

and other viscous fluids

Trunnion Design 8"-12" / DN200-DN300





Standard Scraper Design

Ball Seat: Stainless Steel and hard facing

Seat Seal: Graphite
Temp. Range: - 40 to 500°F
- 40 to 260°C

Application: Bi-direction design, ideally suited for

abrasive services and viscous fluids

Trunnion Design 8"-12" / DN200-DN300





High Temperature Scraper Design

Ball Seat: Stainless Steel and hard facing

Seat Seal: Graphite **Temp. Range:** - 40 to 800°F
- 40 to 425°C

Application: Bi-direction design, ideally suited for

abrasive services handling slurries

and other viscous fluids






Design Features Stem Seal Design

Stem in packing area with super fine roller burnished surface

- Fugitive emission safe (API 641, EPA 21, EN ISO15848-1, TA-Luft)
- Vacuum tightness
- Less wear of packing gaskets
- Reduced friction
- Less torque
- Less expensive automation
- Minimum cost and time for maintenance
- Less spare parts
- Superior process safety



Packing AreaSurface raughness Quality
Rz <1μm; AARH < 30μin

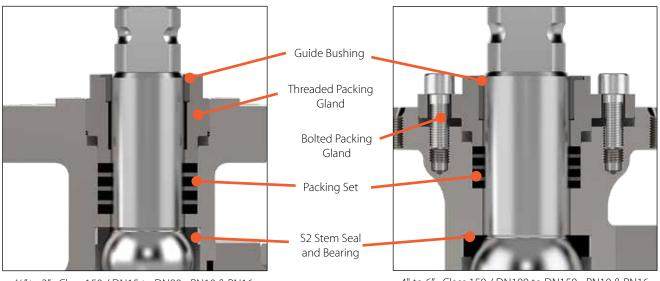






Design Features High Temperature Stem Seal Design

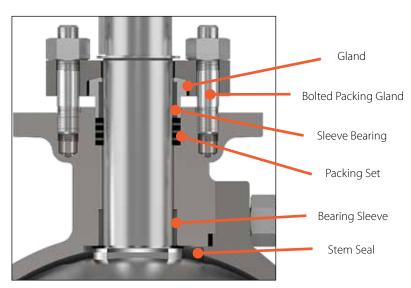
Floating Ball Design 1/2"-6" / DN15-DN150



½" to 3" - Class 150 / DN15 to DN80 - PN10 & PN16 ½" to 2" - Class 300 / DN15 to DN50 - PN25 & PN40

4" to 6" - Class 150 / DN100 to DN150 - PN10 & PN16 3"to 6" - Class 300 / DN80 to DN150 - PN25 & PN40

Trunnion Design 8"-12" / DN200-DN300



8" to 12" - Class 150 / DN200 to DN300 - PN10 & PN16 8" to 12" - Class 300 / DN200 to DN300 - PN25 & PN40

High temperature packing to pass API 641 and ISO 15848-1 BH-CO3 tests at 400°C (752°F).

Graphite packing to withstand high temperatures with metallic barriers to avoid dispersion of process media through packing.

11





Testing Torque Benefits

PACKING

Through the use of 3 layers of seals in the packing arrangement, the design meets required fugitive emissions standards with minimal compression resulting in lower friction and operating torque.

SEAT DESIGN

Live-loaded seats designed to offset temperature swings during normal valve operation ensure consistent contact pressure between ball and seats to maintain steady torque without sacrificing shut off performance.

STEM and COATINGS

Polished stem and adequate coating selection on ball and seats avoid extensive wear and erosion that could result in preventable torque spikes affecting the operation of the unit.

CAPITAL INVESTMENT

Lower initial torque enables the use of smaller actuators, reducing capital cost and overall weight.

LOW COST OF OWNERSHIP

Consistency in required torque throughout the life of the valve prevents operational challenges that could result in lengthy shut downs and expensive maintenance procedures.

PERFORMANCE

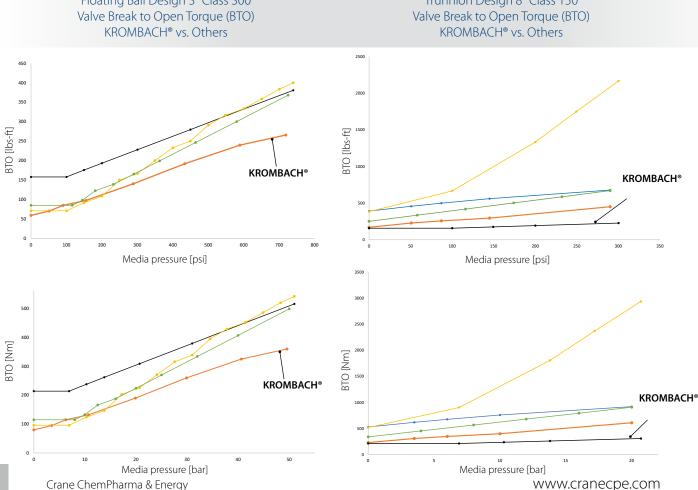
Low torque is achieved through the highlyengineered seat design and coating selection which maintains its tight seatleak performance even at a wide range of operating pressures and temperatures.

TORQUE COMPARISON

Floating Ball Design 3" Class 300 KROMBACH® vs. Others

TORQUE COMPARISON

Trunnion Design 8" Class 150







13

Testing Life in Slurry Applications

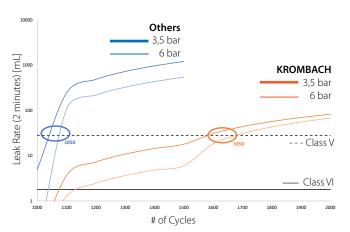
To demonstrate performance in the toughest slurry applications, Crane ChemPharma & Energy has recently tested a KROMBACH® TUFSEAT™ Ball Valve (3″ - Class 300) in a closed loop system. It was tested under the following unprecedented conditions:


- Slurry with 10% Solids
- Highly erosive foundry sand: 0.15-0.6 mm, or 6
 -24 thousands of an inch
- Fluid velocity: 3.6 m/s (from 60 m3/h), or 12 ft/s (from 264 gpm)

The valve has successfully passed the sand slurry test, 1500 cycles at 6 bar. The KROMBACH® TUFSEAT™ Ball Valve continued to perform at Class V seat leakage after the 1500 cycles. Torque stayed stable throughout the test. In summary, the valve was not damaged, and all soft seals were in good condition.

Thanks to the combined operation of the graphite rings and wave springs in a heavily protected design of the valve seats, the failure mode was limited to normal wear and tear allowing the valve to exceed expectations by reaching 1500 cycles without any kind of catastrophic failure. Smooth torque performance throughout the test and supsequent teardown of the valve further confirm these findings.

Slurry Test Results in closed loop lab environment

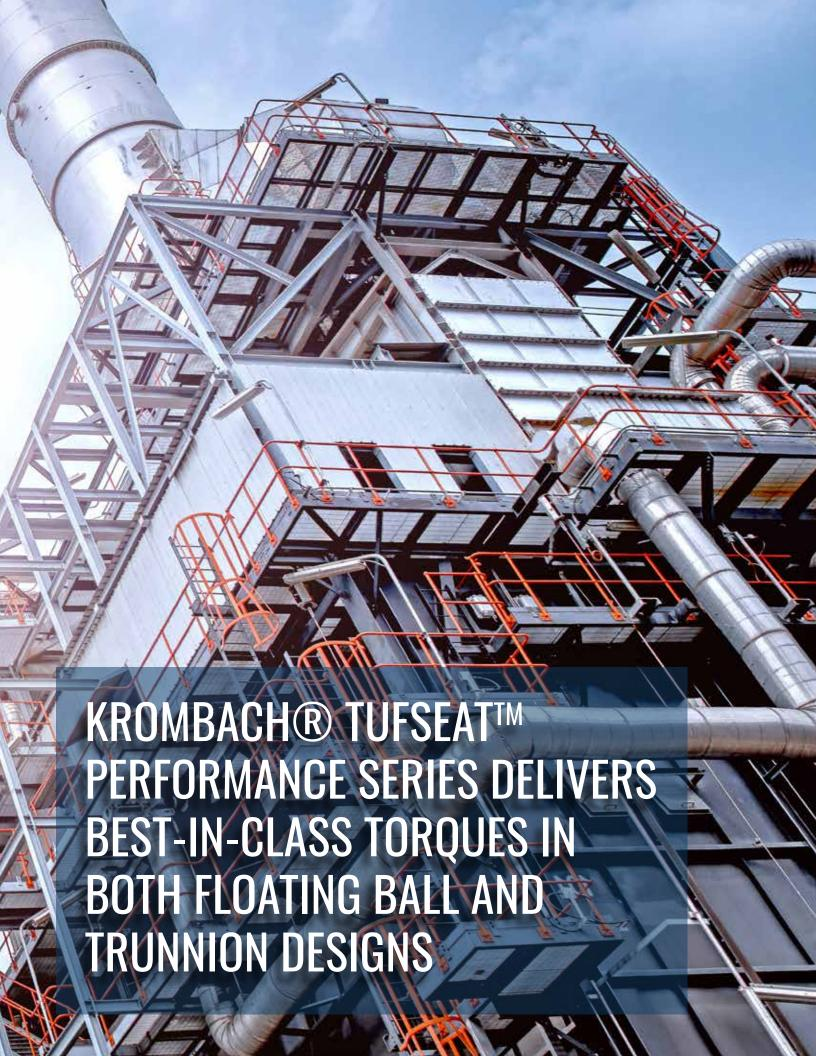




Failure mode of the KROMBACH® TUFSEAT™ Ball Valve identified to be normal wear and tear that can be easily addressed through proper selection of coatings

More than 50% longer life in slurry applications!

Exceeded 1500 cycles before passing the threshold of Class V leakage rate in a harsh erosive test environment.







PN 100

15

Testing Fugitive Emission ISO 15848

Fugitive Emissions Testing According to ISO 15848-1: 2015

Capitalizing on the standard Metal Seated Ball Valve design features, Crane's next-generation KROMBACH®'s TUFSEAT™ Ball Valve is capable of better handling the harsh conditions of critical process applications, steam isolation, and temperature extremes. The unique stem seal design provides superior fugitive emissions control (ISO 15848, Class BH-CO2 and API 641 as a standard) under recurrent and extreme thermal cycling not typically seen in Metal Seated Ball Valves.

Also available, this new valve can perform at BH-CO3 at 400C (752F).

Temperature Classes (tRT -29 °C/+40 °C)

Room temperature, °C

(t-196 °C)

-196 °C

(t-46 °C)

-46 °C

Additionally, depending on the application in which it is used, the packing offering of new Metal Seated Ball Valves can be differentiated so users can choose which works best for their needs:

- TA-Luft acc. to VDI 2440
- Standard (Process Industry): ISO 15848–1&2: Class BH CO2 (< 100 ppmv)
- High Endurance Low-E Option: ISO 15848-1&2: Class BH CO3 (< 50 ppmv)
- EPA Method 21 (Fugitive Emissions Compliance)
- API 641

ISO FE BH CO3-SSA1-t(RT, 400 °C)-Class 300-ISO 15848-1 Measured leak **Part Composition** Remarks Class rate^a mg s⁻¹ m⁻¹ Part 1 Part 2 Typically achieved with bellow seals or equivalent (Design) (Production) A^b ≤ 10⁻⁵ stem (shaft) sealing system for quarter turn valves. Typically achieved with PTFE based packings or В ≤ 10-4 elastomeric seals. System of Typically achieved with flexible graphite based classification Acceptance C ≤10⁻² packings. and tests in procedures production ^a Expressed in mg s⁻¹ m⁻¹ measured with total leakage method. of the ^b Class A can be measured only with helium using the vacuum method. qualification valves for the tests Nonof the type destructive. Test Fluid Class of the valves H - Helium AH, BH, CH M - Methane BM, CM When the test fluid is helium, classes are identified as AH, BH and CH. When the test fluid is methane, classes are identified as BM and CM. Pressure Rate Classification Minimum number of mechanical cycles Class 150 CO1 Class 300 205 cycles, with two thermal cycles (except for RT) CO2 1.500 cycles, with three thermal cycles Class 600 CO3 2.500 cycles, with four thermal cycles PN 10 PN 16 PN 25 **Number of Adjustments** PN 40 0/1/2/3 PN 63

WWW.CraneCpe.com Crane ChemPharma & Energy

(t400 °C)

400 °C

(t200 °C)

200°C



CRANE CHEMPHARMA & ENERGY

Xomox International GmbH & Co. OHG Marburger Str. 364 57223 Kreuztal Germany Tel.: +49 2732 520 00 4526 Research Forest Drive, Suite 400 The Woodlands Texas 77381, U.S.A. Tel: +1 936 271 6500

Crane Co., and its subsidiaries cannot accept responsibility for possible errors in catalogues, brochures, other printed materials, and website information. Crane Co. reserves the right to alter its products without notice, including products already on order provided that such alteration can be made without changes being necessary in specifications already agreed. All trademarks in this material are the property of the Crane Co. or its subsidiaries. The Crane and Crane brands logotype (CENTER LINE®, COMPAC-NOZ®, CRANE®, DEPA® & ELRO®, DOPAK®, DUO-CHEK®, FLOWSEAL®, GYROLOK®, GO REGULATOR®, HOKE®, JENKINS®, KROMBACH®, NOZ-CHEK®, PACIFIC VALVES®, RESISTOFLEX®, REVO®, SAUNDERS®, STOCKHAM®, TEXAS SAMPLING®, TRIANGLE®, UNICHEK®, VALVES®, WESTLOCK CONTROLS®, WTA®, and XOMOX®) are registered trademarks of Crane Co. All rights reserved.